

# Spectrum Analyzer a di s Two models available: 24 GHz and 8 GHz

U.S. PATENTS: 6,397,154; 7,058,530 Additional Patents Pending

Product specifications and descriptions subject to change without notice. © Copyright Research Electronics International 2018.

#### www.spyshopeurope.com



- Sweeps 10 kHz to 24 GHz in less than a second
- Detects pulsed, frequency hopping, and spread spectrum signals
- Demodulates analog AM/ FM audio/video signals

The OSCOR Green is a hand-held spectrum analyzer with a rapid sweep speed and easy to use functionality suited for detecting unknown, illegal, disruptive, and anomalous rogue transmissions across a wide frequency range.

- RF emissions analysis
- Investigating misuse of the crowded RF spectrum
- Site Surveys for communications systems (cell towers, microwave links, etc...)
- Wireless service providers and installers
- Security surveys for eavesdropping detection

With world economies competing for business, high level corporate security requires eavesdropping detection for the protection of trade secrets, new product developments, and company sensitive information. Eavesdropping detection is also an important aspect of VIP protection. Executives, celebrities, and politicians rely on VIP security services to protect them from individuals wishing to harass or harm.

#### Sweep & Operational Speed

The OSCOR Green sweeps a 24 GHz span in 1 second in 12.2 kHz steps utilizing multiple built-in antennas. Fast sweep time and on-board software make the OSCOR Green easy to deploy, optimizing total operational speed.

#### **Portability**

The OSCOR Green is lightweight (9.6 lbs./4.4 kg), small and hand-held for easy mobility through target areas



while collecting trace data and performing signal analysis. The built-in antennas and analysis software make it easy to deploy, and quickly capture and compare spectrum data from multiple locations.

#### Built-in Auto-Switching Multi-Antenna System

SEAMLESS SPECTRUM VISIBILITY from 10 kHz to 24 GHz or 10 kHz to 8 GHz (depending on the model) using the integrated Auto-Switching Multi-Antenna System.

2 BUILT-IN 10 dB PRE-AMP improves receiver sensitivity.

3 **CAPTURES COMPREHENSIVE SIGNAL ACTIVITY** without missing signals due to limited antenna range or from having to switch external antennas.

### **Remote Operation Using VNC**

The ethernet port allows remote access to the OSCOR Green. This functionality offers the flexibility to remotely monitor a sweep in-progress.

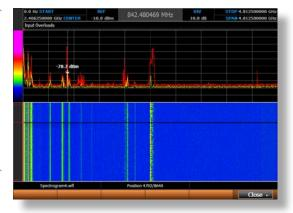
## Patented Trace Analysis for Rapid Signal Detection

REI's trace analysis functionality provides full analysis of trace and signal data on-board without the need for a laptop.

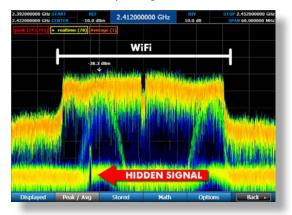
- DISPLAYS 24 GHz OF LIVE TRACE DATA PER SECOND at 12.2 kHz resolution.
- 2 QUICKLY DETECTS LOCALIZED RF ENERGY TRANSMISSIONS OF ALL TYPES OF MODULATION
- 3 **DETAIL ZOOM MODE INVESTIGATES AND ZOOMS** in on signals in the spectrum without interrupting full spectrum peak trace capture.
- 4 **PATENTED TRACE ANALYSIS** is built into functionality. Reference and target traces are quickly captured, stored, and compared for complete RF Mapping solution.



Zoom to a frequency range while continuing full peak capture



Spectrogram



Persistence display



Generate signal lists automatically

## Spectrogram

The Spectrogram collects trace data for long periods and saves it in a Spectrogram waterfall file that the OSCOR Green can recall and review on-screen. Intermediate peak traces are stored at a minimum of 10 second intervals with a spectrum resolution of 24.4 kHz. The intermediate peak hold trace is saved while sweeping at 24 GHz per second.

### **Raster Waterfall Display**

Raster waterfall view generates a short term spectrogram of received traces.

#### **Persistence Display**

Persistence view displays a trace graphic with varying color brightness based on the persistence of signals. This provides the ability to determine if multiple signals occupy the same frequency bands.

### **Signal List Generation**

The OSCOR Green collects peak trace data and then generates a signal list from the peak trace data. Moreover, the OSCOR Green can subtract a reference trace from a target sweep trace and create a signal list unique to the target area.

## SIGNAL LIST GENERATED FROM TRACE DATA2 MULTIPLE PASS SIGNAL LIST CREATED IN SECONDS

3 LOGS INTERMITTENT SIGNALS (burst/packet & frequency hopping)

### Signal Analysis and Location

**SIGNALS** are easily located based on RSSI level change **CORRELATION & RANGING** to locate and identify analog threats **MASKING** compares Realtime traces to Peak traces to log newly detected signals over time

MERGE combines 2 peak traces into 1

### **Built-In Suite of Demodulators**

#### AUDIO

- **VIDEO FORMATS**
- 1 FM wideband
- 2 FM narrowband
- 1 NTSC, PAL, SECAM
- 2 Wideband AM or wideband FM demodulation
- 3 AM wideband 3 Video demodulation displayed within screen

#### DEMODULATION BANDWIDTHS 4 AM narrowband

- 5 Sub-carrier
- 6 Single Sideband
- 1 Audio: 800 kHz, 200 kHz, 12.5 kHz, 6.25 kHz, 2 kHz
- 2 Video: 12.75 MHz, 6.375 MHz

## CONTINUOUS SPECTRUM UPDATE AND DISPLAY WHILE DEMODULATING.



The Multi-Purpose Probe plugs into the Auxiliary port for capturing:

- 1 Carrier Current signals between 50 kHz 150 MHz
- 2 Coax (F Connector) for single ended and general purpose measurements (75 ohm cable terminator included) with frequency range from 5 MHz to 2 GHz, CATV for in-line measurements of cable TV systems
- 3 VLF Magnetic Loop for analyzing low frequency spectrum activity from 20 kHz - 20 MHz
- 4 IR (700-1100 nm) for detecting line of sight infrared signals from 50 kHz to 1.2 GHz
- 5 VL (450 1100 nm) for detecting visible light transmissions from 50 kHz to 1.2 GHz

## **Directional Antenna**

Directional response makes locating transmitters easier. The directional antenna is handheld or can be clipped to the antenna panel.

Range: 1.5 GHz to 8 GHz

Gain: Approximately 5 dB

## **OSCOR Green Data Viewer Software**

Data Viewer software is a free downloadable PC application that allows users to open, view, analyze, export, print, and save OSCOR Green files including trace, signal, audio, and screen capture files (i.e. waterfall).

Download the Data Viewer software at www.reiusa.net.



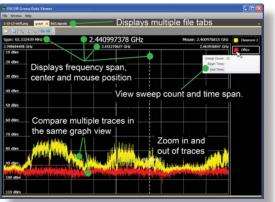
Demodulated video signal in Analyze mode



Demodulated audio signal in Analyze mode



RSSI







#### www.spyshopeurope.com



Product specifications and descriptions subject to change without notice. © Copyright Research Electronics International 2018.

www.spyshopeurope.com

G



## SPECTRUM ANALYZER



#### FULL 24 GHz COVERAGE

SWEEPS FROM 10 kHz TO 24 GHz AT 12.2 kHz STEPS IN LESS THAN 1 SECOND WITH INTEGRATED AUTO-SWITCHING ANTENNA SYSTEM

TRACE ANALYSIS COMPARE PEAK TRACES TO IDENTIFY RF ENERGY UNIQUE TO SPECIFIC ENVIRONMENTS

#### COMPLETE PACKAGE

QUICKLY LOCATES RF SIGNALS PORTABLE DESIGN MINIMIZES SET UP TIME WHEN MOVING FROM SITE TO SITE



#### TRAINING BY REI INSTRUCTORS

REI operates the largest commercially available technical security training facility in the world. On-site training also available.



#### **WARKETING CHARACTERISTICS**

RF SYSTEM Frequency: 8 GHz Model (OGR-8): 10 kHz - 8 GHz 24 GHz Model (OGR-24): 10 kHz - 24 GHz Sensitivity/Displayed Average Noise Level (DANL) (25 kHz Resolution Band Width) Without Preamp = -100 dBm With Preamp = -110 dBm Sweep Speed: 24 GHz/second Preamp: DC-8 GHz = 10 dB Attenuation: DC-24 GHz = 0 dB, -10 dB, -20 dB, -30 dB Dynamic Range: Min/Max Range: 90 dB SFDR: 80 dB

AUDIO SYSTEM Demodulation Types: AM, FM Filter Sizes: 800 kHz, 200 kHz, 12.5 kHz, 6.25 kHz, 2 kHz Subcarrier Filters: 6.25 kHz, 12.5 kHz, 200 kHz Headphone Output (low leakage headphones included) Built-in Speakers

VIDEO SYSTEM Formats: NTSC, PAL, SECAM Demodulation: AM, FM Filter Sizes: 12.75 MHz, 6.375 MHz Subcarrier Filters: 6.25 kHz, 12.5 kHz, 200 kHz

ANTENNA SYSTEM Built-in Auto Switching Antenna System: Frequency: 8 GHz Model (OGR-8) = 10 kHz (useable) to 8 GHz 24 GHz Model (OGR-24) = 10 kHz (useable) to 24 GHz

INPUTS/OUTPUTS Aux RF In: 10 kHz to 8 GHz IF Out: 25 MHz wide centered at 75 MHz Baseband Out: DC – 6 MHz Expansion: Aux Control Port for MPP

REMOTE CAPABILITY Ethernet Port for VNC remote access

USER INTERFACE Integrated Touch Screen with 8.4" Display Soft Keys and Rotary Optical Encoder USB Ports (A type): for peripherals (keyboard, mouse)

POWER SUPPLY Universal Power Supply included: 100-240 VAC, 50-60 Hz Removable Battery: Rechargeable Lithium ion, 4-hour runtime (typical)

EXTERNAL STORAGE CAPABILITY Compact Flash (CF) Slot USB-A Port

 $\label{eq:mechanical} \begin{array}{l} \textbf{MECHANICAL} \\ \textbf{Dimensions: } 11.5 in x 13.2 in x 3.0 in (29.2 cm x 33.5 cm x 7.6 cm) \\ \textbf{Weight with Battery: } 9.6 lbs (4.4 kg) \\ \textbf{Case Dimensions: } 14.9 in x 19.5 in x 5.5 in (37.8 cm x 49.5 cm x 14 cm) \\ \textbf{Loaded Case Weight: } 21.0 lbs (9.5 kg) \\ \textbf{Operating Temperature: } 0^\circ C to +50^\circ C \end{array}$ 



10.0